
VISHAL BHARTI PUBLIC SCHOOL A-1 Block, Paschim Vihar, New Delhi –110063. ASSIGNMENT FOR SUMMER HOLIDAYS CLASS : I

Dear Parents,

Creative activities help us acknowledge and celebrate our own uniqueness and diversity

The academic session 2022-23 has started in full swing and students have settled well in their new classes. After a gap of nearly two years children are thoroughly enjoying school life once more.



Now with the summer temperatures soaring high, children look forward to vacation time when they can relax, visit friends and family, travel to see places and enjoy those little pleasures of life which get neglected during the busy school routine. The summer vacations commence from 23rd of May and school will re-open on 4thof July 2022.

To ensure that the children have a constructive holiday, some Holiday Homework & Projects are being given which will keep the child active and involved. These projects can easily be done by the children and you could assist only where required. These will indeed provide an enjoyable learning experience. Holiday homework project has been designed keeping in mind learning objectives, purposeful activity and development of young learners.

All work presented should be done by the student himself/herself.

All work to be submitted by July 7,2022.

The school office will remain open on all working days between 9.00 am to 2.00 pm during the summer vacation.

Wishing all of you a relaxing, joyful break filled with memorable times with your children. Warm Regards Ms Rachna Jain (Principal)

Good children make parents and teachers glad

Take up certain responsibilities and enjoy the holidays withyour family.

- * Keep your room clean and well organized.
- * Help your family members in various daily life chores.
- * Play indoor games with your family members.

* Make it a habit to use magical words like please, sorry, thank you, excuseme, may I beg your pardon, etc.

* Try to dress up independently.

* Take care of your personal hygiene like trimming your nails regularly, brushing your teeth twice a day, wearing clean and ironed clothes etc.

*Keep a bowl full of water on the roof / balcony of the house to quench the thirst of the birds.

*Do not spend a lot of time watching T.V or mobile.

* Last but not the least – 'Always speak in English with your family members and friends.'


Please go through the undermentioned instructions for solving theHoliday H.W:

1. Solve the given holiday homework in print outs kept in a well labelled folder very neatly in cursive handwriting.

2. Practice Cursive Writing Book Pages -15 to 21

3. हिन्दी सुलेखन- पृष्ठ 11 से 14, 22, 27, 28 करें ।

Q. Circle the correct word: -



labora / Indestightanul agus

Q. Fill in the missing letters to complete the word: -

Kidp



fac_

h o _ e

6_th




_ear

_ o o k











drink milk ever Sele I drink milk ever

I drink milk ever

Q. Match the blend word with right picture: -

train

trunk


tree

truck

trash



Q. Fill the correct blend word: -



Worksheet -1

Q. Read and circle the correct number: -

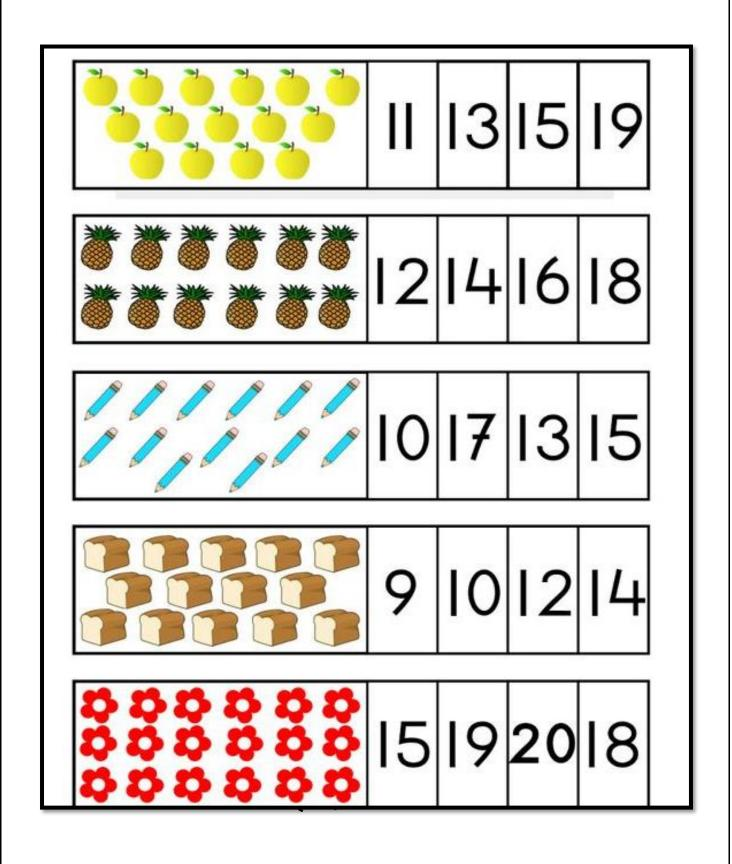
eight	5	13	8
sixteen	16	6	19
fourteen	14	24	4
twenty	2	12	20
ten	9	10	2
three	3	6	9
thirteen	16	13	4
nineteen	9	16	19
eleven	11	12	1
twelve	12	11	1

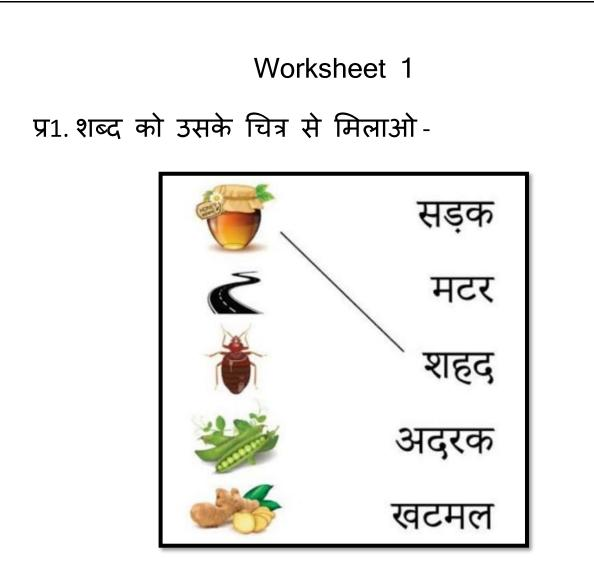
WORKSHEET 2

Q. Fill in the blanks: -

Before After Between |/34_ 42____

Q. Count and circle the correct number: -





प्र2 नीचे लिखे शब्दों को पूरा करो-

'न' लगाकर	'म' लगाकर	'र' लगाकर
ल	क ल	मट'''''
z	न'''''न	लह
मक	च न	ठह
गर	च''''क	कम
हर	सझ	पह





प्र चित्र पहचानकर आ की मात्रा लगाओ-



GR S	
6.0	0
0 -	36
My name is	
 I am good at 	·
subject.	
 My favourite fruit is 	
 My favourite food is 	
I love to play	
My best Friends name is	
	·

Q. Match the following sense organs: -

Sime	hear	
S	taste	
	see	
	smell	
6	feel	

Q. Tick the right answer: -

1. My hands help me to



Q. Circle the fruit and tick the vegetables: -



Art & Craft Activity Button Pasting Collage

Draw any picture from a story of your choice on an A3 size ivory sheet. For this painting take buttons of different colors to fill the picture. Pictures are given for your reference but you can use your own creativity.







